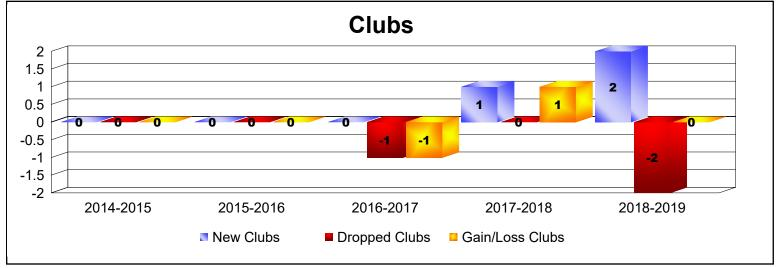
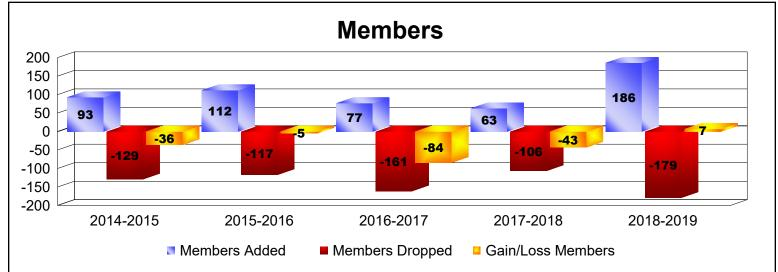
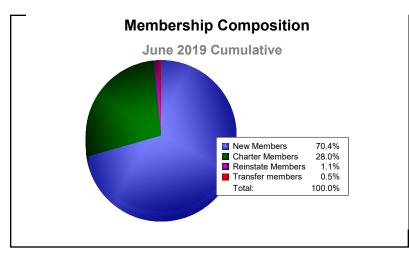
District 51 C

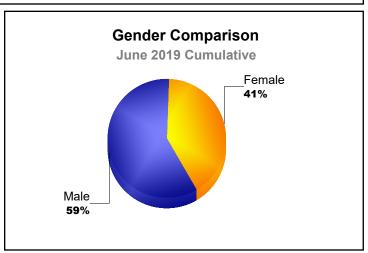
As of June 2019 Cumulative

Year	New Clubs	Dropped Clubs	Gain/ Loss Clubs	New Members	Charter Members	Reinstate Members	Transfer Members	Total Member Added	Total Members Dropped	Gain/ Loss Members
2014-2015	0	0	0	83	1	3	6	93	-129	-36
2015-2016	0	0	0	105	0	4	3	112	-117	-5
2016-2017	0	-1	-1	62	3	10	2	77	-161	-84
2017-2018	1	0	1	29	32	2	0	63	-106	-43
2018-2019	2	-2	0	131	52	2	1	186	-179	7
Average	1	-1	0	82	18	4	2	106	-138	-32







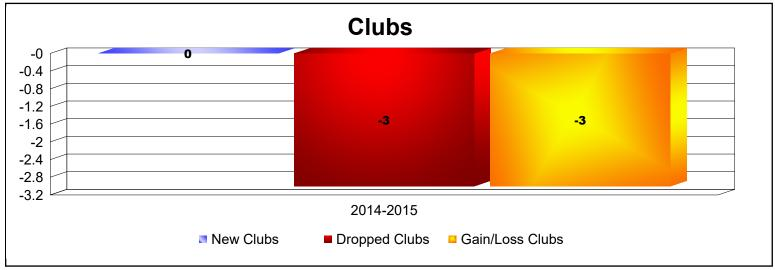


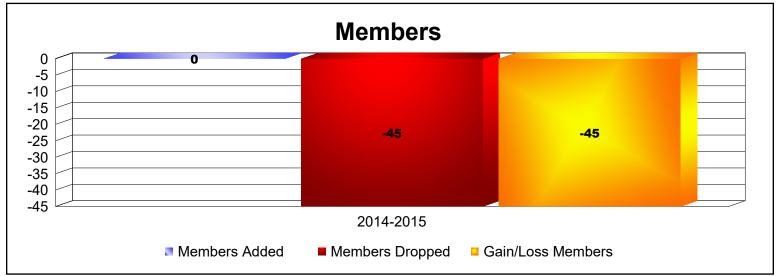
MBR0065 Page 1 of 2 10/23/2019 1:29:24PM

District 51 C


As of June 2019 Cumulative

Year	New Clubs	Dropped Clubs	Gain/ Loss Clubs	New Members	Charter Members	Reinstate Members	Transfer Members	Total Member Added	Total Members Dropped	Gain/ Loss Members
2014-2015	0	-3	-3	0	0	0	0	0	-45	-45
Average	0	-3	-3	0	0	0	0	0	-45	-45









MBR0065 Page 2 of 2 10/23/2019 1:29:24PM